

## Newark Kids Count Data Snapshot



# The Impact of COVID-19:

## College Students and COVID-19

Alana Vega, Kids Count Coordinator June 24, 2021

#### What is KIDS COUNT?







- KIDS COUNT is a comprehensive data reporting effort related to children and families
- Assess change over time with trend data; provide a baseline for future comparisons
- Give you a "snapshot" of children and families
- Easily accessible and meaningful



#### COVID-19 and Impact on Data

- Official sources of data tend to be "older"
  - ACS data as of 2019, 2020 figures to be released in Sept. 2021
  - Health data from 2019 or before
- Many data points not currently reported or incomparable:
  - Chronic absenteeism
  - Standardized test scores
  - School breakfast and lunch participation



#### Newark Snapshot Data Trends

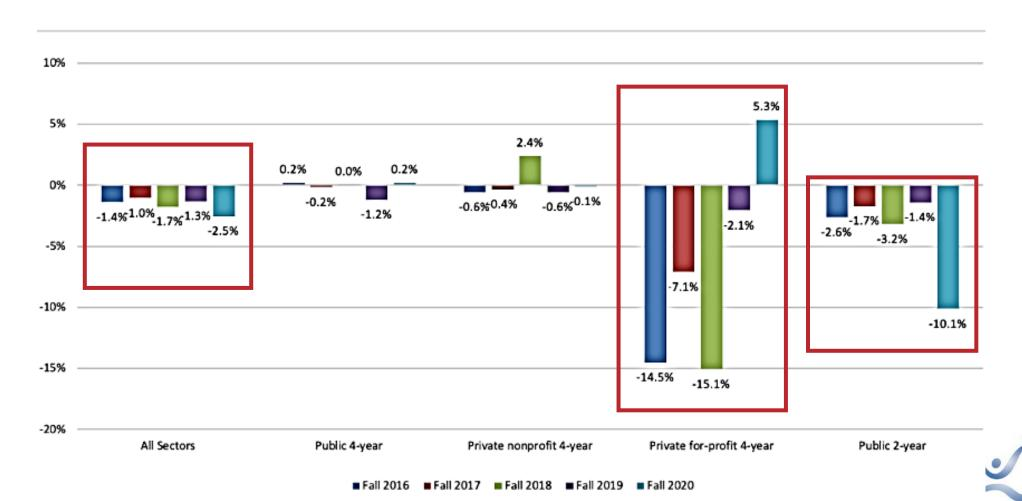
- COVID-19 has impacted college enrollment nationwide
- Community colleges may be seeing more of an immediate impact than other institutions
- Young people report feelings of anxiety and hopelessness as they navigate the pandemic.





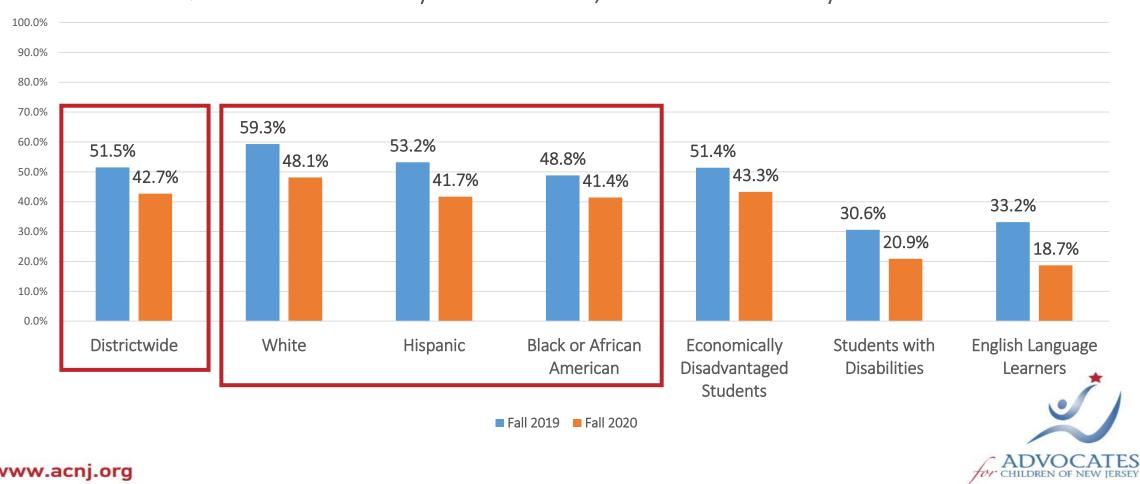
#### The National Context—College Enrollment

Percent Change in Enrollment from Previous Year by Institutional Sector: 2016 to 2020



#### NPS Postsecondary Enrollment

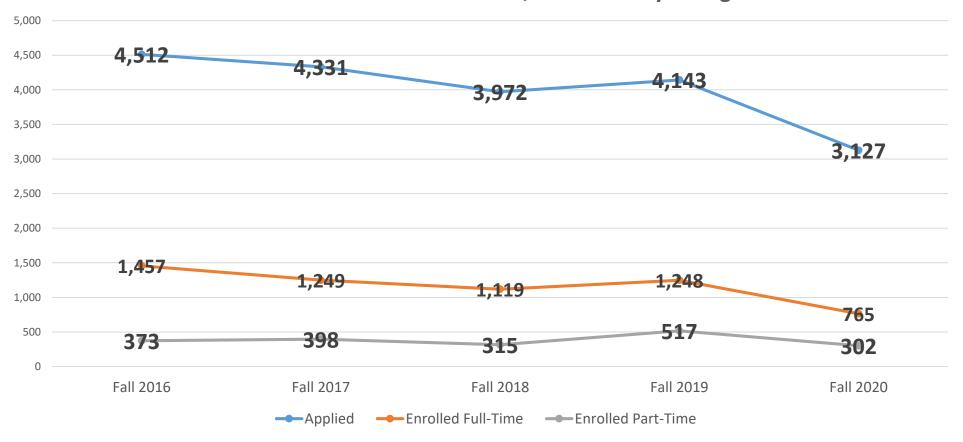
% NPS Fall Postsecondary Enrollment Rates, Students Enrolled in Any Institution





### **Essex County College Enrollment Data**

#### First-Time Student Enrollment, Essex County College



#### The National Context—Mental Health

- US Census Bureau, Household Pulse Survey—national data:
  - 44 percent of 18-24-year-olds reported feeling nervous, anxious or on edge for more than half or nearly every day in the past week
  - 36 percent...reported feeling down, depressed or hopeless...
- Newark listening sessions:
  - Young people reported feeling stressed, overwhelmed, disillusioned...



#### The National Context—Employment

- Employment rates among 20-29 year-olds (October 2020):
  - Associate degree: 59.2%
    - $\rightarrow$  down from 71.3% in 2019
  - Bachelor's degree: 67.3%
    - → down from 76% in 2019
  - Advanced degree: 74.7%
    - → down from 82.3% in 2019
- Labor Force Participation 16-24 year-olds
  - HS graduates: 67.2%
  - HS dropouts: 47.5%



#### Questions?



- Contact:
  - Alana Vega, Kids Count Coordinator
  - avega@acnj.org

